

October 2023-December 2023

New Publication Announcement

lww.co.uk/catalogues



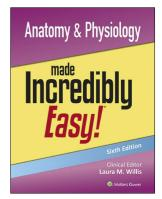
Anatomy & Physiology Made Incredibly Easy!, 6th Edition

Clinical Editor Laura Willis

Don't stress over anatomy and physiology—mastering basic terms and concepts is a breeze with **Anatomy** & **Physiology Made Incredibly Easy**, **6th Edition**. This clever, colorful, clearly written guide makes fundamental anatomy and physiology structures and functions approachable while delivering fun, friendly guidance to help you ensure success throughout your nursing career.

Filled with vibrant illustrations and labeled diagrams, this quick-reference text demonstrates how every major structure in the body interacts with the body's systems and guides you through genetics, nutrition, reproduction, and more. Whether you're a nursing student studying for the NCLEX®, a practicing nurse pursuing fast answers, or a healthcare practitioner or fitness professional in need of an A&P refresher, this easy-to-read, up-to-date 6th Edition makes essential information more accessible than ever

- → UPDATED! Revised art—including illustrations from Anatomy and Physiology Made Incredibly Visual, 2nd Edition—brings clinical material to life in vivid detail.
- → UPDATED! Labeling ensures accurate identification and understanding of key structures.
- → UPDATED! End-of-chapter quizzes familiarize you with the current NCLEX test plan.
- → UPDATED! References reflect the latest and most trusted clinical perspectives.






Table of Contents

Order Placement
Returns Policy - Contactiv
Translation Rights Representatives
Co-Publishing Representatives
US Catalogue & Special Sales Customers
Representatives
International Editions
Product Details
Alhamad, The Washington Manual of Transplant Nephrology, 1st Edition, 978-1-9752-1082-3 05
Anatomical Chart Company, Foot and Ankle Anatomical Chart, 2nd Edition, 978-1-9752-1419-7 0
Anatomical Chart Company, The Nervous System Anatomical Chart, 2nd Edition, 978-1-9752-1432-6
Anatomical Chart Company, The Vascular System and Viscera Anatomical Chart, 2nd Edition, 978-1-9752-1433-3
Blumer, Pediatric Imaging: A Core Review, 2nd Edition, A Core Review, 978-1-9751-9935-7 10
Brown, Michigan Manual of Plastic Surgery, 3rd Edition, 978-1-9751-9739-1
Buchholz, Henke's Med-Math: Dosage Calculation, Preparation & Administration, 10th Edition, International Edition, 978-1-9752-0021-3
Buchholz, Henke's Med-Math: Dosage Calculation, Preparation & Administration, 10th Edition, North American Edition, 978-1-9752-0020-6
DeMarco, Community and Public Health Nursing: Evidence for Practice, 4th Edition, International Edition, 978-1-9751-9656-1
DeMarco, Community and Public Health Nursing: Evidence for Practice, 4th Edition, North American Edition, 978-1-9751-9655-4

Table of Contents (continued)

Dimick, Healthcare Delivery in Surgery: Scientific Principles and Practice, 1st Edition, 978-1-9751-9637-0
Dundamadappa, Neuroradiology: A Core Review, 2nd Edition, A Core Review, 978-1-9751-9926-5 11
Ellison, Fischer's Mastery of Surgery, 8th Edition, 978-1-9751-7643-315
Engel, Epilepsy: A Comprehensive Textbook, 3rd Edition, 978-1-9751-0552-5
Honan, Medical-Surgical Nursing: Focus on Clinical Judgment, 3rd Edition, International Edition, 978-1-9751-9095-8
Honan, Medical-Surgical Nursing: Focus on Clinical Judgment, 3rd Edition, North American Edition, 978-1-9751-9094-121
Kincheloe, Introductory Mental Health Nursing, 5th Edition, International Edition, 978-1-9752-1125-7
Kincheloe, Introductory Mental Health Nursing, 5th Edition, North American Edition, 978-1-9752-1124-0
Krajbich, Atlas of Amputations and Limb Deficiencies: Surgical, Prosthetic, and Rehabilitation Principles, 5th Edition, AAOS - American Academy of Orthopaedic Surgeons, 978-1-9751-8445-2
Moscucci, Grossman & Baim's Handbook of Cardiac Catheterization, Angiography, and Intervention, 1st Edition, 978-1-4963-9928-1
O'Meara, Maternity, Newborn, and Women's Health Nursing: A Case-Based Approach, 2nd Edition, International Edition, 978-1-9752-0903-2
O'Meara, Maternity, Newborn, and Women's Health Nursing: A Case-Based Approach, 2nd Edition, North American Edition, 978-1-9752-0902-520
Sensakovic, Review of Radiologic Physics, 5th Edition, 978-1-9751-9904-309
Small, Small's Practical Guide to Botulinum Toxin Procedures, 2nd Edition, 978-1-9751-9285-3 13
Tagher, Pediatric Nursing: A Case-Based Approach, 2nd Edition, International Edition, 978-1-9752-0907-022
Tagher, Pediatric Nursing: A Case-Based Approach, 2nd Edition, North American Edition,



Table of Contents (continued)

Tucker, 2024 Lippincott Pocket Drug Guide for Nurses, 12th Edition, International Edition, 978-1-9752-1707-5
Tucker, 2024 Lippincott Pocket Drug Guide for Nurses, 12th Edition, North American Edition, 978-1-9752-1706-8
Vulcano, Minimally Invasive Foot and Ankle Surgery: A Percutaneous Approach, 1st Edition, 978-1-9751-9870-107
Willis, ACLS Review Made Incredibly Easy®, 4th Edition, Incredibly Easy! Series®, International Edition, 978-1-9752-1842-3
Willis, ACLS Review Made Incredibly Easy®, 4th Edition, Incredibly Easy! Series®, North American Edition, 978-1-9752-1840-918
Willis, Anatomy & Physiology Made Incredibly Easy!, 6th Edition, International Edition, 978-1-9752-0928-5
Willis, Anatomy & Physiology Made Incredibly Easy!, 6th Edition, North American Edition, 978-1-9752-0926-1
Wise, The Washington Manual® of Surgery, 9th Edition, 978-1-9752-0125-816
Spanish Language Titles
Order Form

^{*}The Washington Manual* is a registered mark belonging to Washington University in St. Louis to which international legal protection applies. The mark is used in this publication by Wolters Kluwer under license from Washington University.

Order Placement

Europe

Wolters Kluwer Ingram Publisher Services (IPS)

tel: +44 (0) 175 220 2301

email: ipsuk.lww.orders@ingramcontent.com

Australia/New Zealand

Wolters Kluwer Customer Service

tel: +61 29 857 1313

email: LWWcustservANZ@wolterskluwer.com

Japan

Wolters Kluwer Toshiya Murayama tel: +81 35 427 1969

fax: +81 33 451 2025

email: Toshiya.Murayama@wolterskluwer.com AsiaPacific@wolterskluwer.com

India, Nepal, Sri Lanka, Bangladesh, Pakistan

Wolters Kluwer India Priva Francis

tel: +91 124 496 0922 fax: +91 124 496 0888

email: Priya.Francis@wolterskluwer.com

North Asia

Wolters Kluwer

Lilian Tsai

tel: +886 22 391 4336 mob: +886 91 539 9075 fax: +886 22 391 4323

email: Lilian.Tsai@wolterskluwer.com AsiaPacific@wolterskluwer.com

South East Asia

Wolters Kluwer Kit Mei Wong tel: +65 6211 3911 mob: +65 8128 7781

email: kitmei.wong@wolterskluwer.com AsiaPacific@wolterskluwer.com

Mexico, Central and South America

Wolters Kluwer P&E Mexico, S.A. de C.V. Montecito 38, Piso 35, Of. 31/32 Nápoles, 03810, Deleg. Benito Juárez Mexico City

tel: +52 555 663 3369

email: consultas@wolterskluwer.com

Returns Policy

Europe

MK13 8LD

Wolters Kluwer Ingram Publisher Services (IPS) 1 Deltic Avenue Rooksley Milton Keynes

tel: +44 (0) 1752 202 301

Australia/New Zealand

Wolters Kluwer XL Express (Logistics) Pty Ltd (XLE) Unit 1 18 Shale Place Eastern Creek NSW 2766 email: LWWcustservANZ@wolterskluwer.com

All Other Regions

Wolters Kluwer Cengage Learning Returns Dept 10650 Toebben Dr Independence Ky 41051 USA



Translation Rights Representatives

Shashank Tiwari

Foreign Rights Manager (Books)

tel: +91 72 0808 7383

email: Shashank.tiwari@wolterskluwer.com Representing the following language markets: Italian, Japanese, Portuguese

Vijay Kushlani

Translation Foreign Rights & Commercial Reprints Executive (Books, Journals & Reprints)

tel: +91 74 0045 1617

email: Vijay.Kushlani@wolterskluwer.com Representing the following language markets: Russian, Greek, Turkish, Polish, Romanian, Hungarian, Bulgarian, Arabic & Czech

Therese Tshiteya

Foreign Rights Commercial Reprints Executive (Books, Journals & Reprints)

tel: +44 (0)788 449 1303

email: Therese.Tshiteya@wolterskluwer.com Representing the following language markets: French, German, Finnish, Swedish, Danish & Norwegian

Angel Gabriel Rodas Velazco

Foreign Rights & Commercial Reprints Executive (Books, Journals & Reprints) tel: +44 (0)790 449 5349 email: Angel.Rodas@wolterskluwer.com

Representing the following language markets:
Spanish

Tiantian Yang

Rights Manager China (Journals & Books) tel: +86 10 5863 7876 email: Tiantian.yang@wolterskluwer.com Languages served: Simplified Chinese (China)

Penelope Chen

Rights Executive Taiwan (Books, Journals & Reprints)

tel: +886 2 2370 8376

email: Penelope.chen@wolterskluwer.com Languages served: Traditional Chinese, Vietnamese, Mongolian, Korean and Japanese

Co-Publishing Representative

Dr. Carlos Mendoza

Spanish

tel: +52 555 663 3369 ext. 105 mob: +52 1 555 5401 4871

email: carlos.mendoza@wolterskluwer.com

US Catalogue & Special Sales Customers


Peggy Miller

Wolters Kluwer

Associate Director, Corporate and Special Sales

tel: +1 410 528 4379

email: Peggy.Miller@wolterskluwer.com



Representatives

Australia & New Zealand

Donna Smith

Book Sales Channel Manager

tel: +61 29 857 1553

email: Donna.Smith@wolterskluwer.com

Ireland

Michael Darcy

Brookside Publishing Services Ltd

mob: +353 86 225 2380

email: sales@brookside.ie

Italy, Greece, France and Portugal

John Youens

Senior Sales Director

mob: +44 (0) 203 197 6514

email: john.youens@wolterskluwer.com

Great Britain

Tim Stone

Key Account Manager, UK

mob: +44 (0) 782 504 8869

email: Tim.D.Stone@wolterskluwer.com

Julia Frost

Account Manager, Southern UK

tel: +44 (0) 779 001 7130

email: julia.frost@wolterskluwer.com

Stewart Fields

Account Manager Scotland and Northern England/Wales

tel: +44 (0) 797 003 5604

email: Stewart.Fields@wolterskluwer.com

Netherlands, Belgium, Luxembourg

Ben Greig, Colin Flint Ltd tel: +44 (0) 785 496 1315

email: ben@colinflintltd.co.uk

Germany, Austria, Switzerland

Tim Stone

Key Account Manager

mob: +44 (0) 782 504 8869

email: Tim.D.Stone@wolterskluwer.com

Stewart Fields

Account Manager

tel: +44 (0) 797 003 5604

email: Stewart.Fields@wolterskluwer.com

Eastern Europe

Jacek Lewinson

tel/fax: +48 2 2628 3956

mob: +48 5 0260 3290

email: Jacek@jaceklewinson.com

Spain

Pablo Blanco

tel: +34 9 1602 0000

mob: +34 6 7670 9286

email: pablo.blanco@wolterskluwer.com

Denmark, Finland, Iceland, Norway, Sweden

Ben Greig, Colin Flint Ltd

tel: +44 (0) 785 496 1315

email: ben@colinflintltd.co.uk

Middle East, Malta, Cyprus, Turkey, Northern Africa, Israel

IPR

tel: +357 2 287 2355

fax: +357 2 287 2359

email: iprschl@spidernet.com.cy

Southern Africa

Iill Watson

tel: +27 (0) 1 1964 1144

fax: +27 (0) 1 1964 3196

mob: +27 (0) 8230 8607

email: sales@watsonmarketing.co.za

Representatives (continued)

Nigeria

Femi Anulopo Rombic Concepts Ltd. tel: +234 (0) 80 3328 0593

email: ceo@rombicconcepts.com

Ghana and Rest of Africa

Amos Bampisaki tel: +256 7 7292 7256

email: amos.bampisaki@booklinesafrica.com

Japan

Toshiya Murayama tel: +81 3 5427 1969 fax: +81 3 3451 2025

email: Toshiya.Murayama@wolterskluwer.com

China, Hong Kong, Macau

Tiky Liu

mob: +86 134 2603 1120

email: Tiky.Liu@wolterskluwer.com

Taiwan

Lilian Tsai

tel: +886 2 2391 4336 mob: +886 9 1539 9075 fax: +886 2 2391 4323

email: Lilian.Tsai@wolterskluwer.com

Korea

Kyung-Han Chung tel: +82 2 2138 7779 mob: +82 10 2299 0975 fax: +82 2 6968 1700

email: khchung@igroupkorea.com

South East Asia

Kit Mei Wong tel: +65 6211 3911 mob: +65 8128 7781

email: kitmei.wong@wolterskluwer.com

Philippines, Guam, Saipan, Palau

Tony Sagun and Alda Sagun tel: +63 2 660 8430 / +63 2 660 5480

fax: +63 2 660 0342

email: tonysagun@crwbooks.com

Singapore, Malaysia, Indonesia

PC Tham

tel: +65 9363 7838 fax: +65 6472 5977

email: pctham@pcipublisher.com

Mexico, Central America

Argentina, Chile, Uruguay, Paraguay Brazil

Rest Of South America

Dr Harry De La Cruz mob: +1 787 390 6925

email: Harry.DeLaCruz@wolterskluwer.com

International Editions

Not authorised for sale in the US, Canada, Australia, New Zealand, Puerto Rico or US Virgin Islands (St. Thomas, St. Croix, St. John)

Notice to Booksellers and Wholesalers

International Editions are produced alongside the equivalent North American titles and are available exclusively outside the US, Canada, Australia, New Zealand, Puerto Rico and US Virgin Islands (St. Thomas, St. Croix, St. John). This restriction benefits customers in regional markets by allowing us to set list prices appropriate to local needs without compromising the quality of the books.

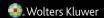
Restrictions have not been placed on the North American Editions, meaning if you still have these in stock, you can continue to sell them. However, all new orders will be fulfilled with International Editions. Customers outside of the US, Canada, Australia, New Zealand, Puerto Rico and US Virgin Islands (St. Thomas, St. Croix, St. John) should direct their orders exclusively to the International Edition ISBNs.

International Editions should not be confused with local adaptations where the content is fully revised to meet the needs of the market (e.g., the UK published Made Incredibly Easy! series). All locally adapted titles feature in this catalog.

Product Details

We make every effort to ensure that the contents of this catalog are correct at time of publication. However, it is occasionally necessary to make changes to a product's price, bibliographic details and publication date without prior notice. All stock is subject to availability, and all prices, bibliographic details and publication dates are liable to change without prior notice.

^{*} Lippincott Connect is evolving. Access to the current Lippincott Connect platform will end December 2023. Please contact your LWW representative to find out more.



Medical Allied Health Services/Physical Therapy

Foot and Ankle Anatomical Chart

2nd Edition

By Anatomical Chart Company

Description

Foot and Ankle Anatomical Chart, Second Edition, is a best-selling, highly illustrated chart providing clear, easy-to-understand information on the major bony features of the foot and ankle. Now fully up to date with revised content, diversity of skin tones, and new illustrations, it includes a large central figure showing normal foot and ankle anatomy, including bones, muscles, and tendons. Smaller illustrations with descriptive text show the following details:




Features

- → The Ankle Joint: Medial View, Lateral View, Frontal View Plantar View of the foot
- ightarrow Cross-section of the ankle joint showing extension and flexion
- → Supination and Pronation, including high arch, low arch, inward tilt of the heel, outward tilt of the heel
- → Sprains, with inversion sprain and three-ligament sprain
- → Fractures, including stress fracture (runner's injury), avulsion fracture, lateral and medial malleolus fractures
- ightarrow Fracture Fixation showing metal plate and screws
- → Bunion
- → Hammertoe

20" x 26" heavy paper laminated with grommets at top corners

ISBN: 978-1-9752-1419-7 / (\$23.99 / £11.50 / €14.00 /AU\$27.95) World
20 x 26 / October 2023

Note to Booksellers: The previous edition published in January 2004 (ISBN: 978-1-58779-138-3).



Medical Anatomy

The Nervous System Anatomical Chart

2nd Edition

By Anatomical Chart Company

Description

The Nervous System, Second Edition, is a visually stunning chart that shows in fine detail the nerves and their pathways in the human body. Now fully current with revised labeling and terminology, as well as diversity of skin tone, it includes a large, extensively labeled central figure that shows the skeleton, major arteries, veins, and nerves from head to foot. This chart also includes detailed, smaller illustrations of the:




Features

- → Brain (inferior view)
- → Intercostal Nerves
- → Brainstem and Spinal Cord (posterior view)
- → Spinal Meninges (horizontal section between C3 and C4 vertebrae)
- → Anatomical Female Pelvis (sagittal section)

20" x 26" heavy paper laminated with grommets at top corners

ISBN: 978-1-9752-1432-6 / (\$23.99 / £11.50 / €14.00 /AU\$27.95) World 20 x 26 / October 2023

Note to Booksellers: The previous edition published in January 2002 (ISBN: 978-1-58779-045-4).



Medical Anatomy

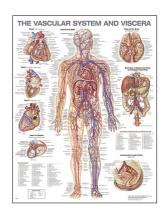
The Vascular System and Viscera Anatomical Chart

2nd Edition

By Anatomical Chart Company

Description

The Vascular System and Viscera, Second Edition, is a visually stunning, highly detailed chart that depicts and clearly labels the organs, veins, and arteries that make up the vascular system. Now fully current with revised labeling and terminology, diversity of skin tone, and updated illustrations, it includes a large central figure as well as smaller, labeled illustrations of the:



Features

- → Heart (right internal view, left posterior internal view, and postero-inferior view), as well as the Heart in Systole (superior view, atria removed)
- → Base of the Brain (left cerebellum removed)
- → Branches of Abdominal Aorta and Hepatic Portal Vein
- → Anatomical Female Pelvis (sagittal view)

20" x 26" heavy paper laminated with grommets at top corners

ISBN: 978-1-9752-1433-3 / (\$23.99 / £11.50 / €14.00 /AU\$27.95) World

Note to Booksellers: The previous edition published in January 2000 (ISBN: 978-1-5877-9077-5).



Medical Cardiology

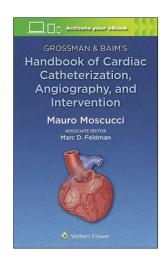
Grossman & Baim's Handbook of Cardiac Catheterization, Angiography, and Intervention

1st Edition

By Mauro Moscucci and Marc D. Feldman

Description

An easily accessible, ready reference for the entire cardiac team, *Grossman & Baim's Handbook of Cardiac Catheterization*, *Angiography, and Intervention* is an essential resource in today's cardiac catheterization lab. This practical handbook, edited by Dr. Mauro Moscucci with contributions from associate editor, Marc D. Feldman, follows the bestselling text, Grossman & Baim's Cardiac Catheterization, Angiography, and Intervention, providing fast, convenient access to authoritative information in a portable handbook format.



Features

- → Covers all aspects of cardiac catheterization and intervention in an easy-to-manage, convenient handbook format
- → Provides essential, quick-reference information for the entire cardiac team, including cardiovascular technologists, nurses, physicians, and fellows in training
- → Includes sections on general principles (including radiation safety, complications, adjunctive pharmacotherapy, legal considerations, and issues specifically related to cardiovascular technologists and nursing care); basic techniques, hemodynamic principles, and angiographic techniques; the evaluation of cardiac function; special catheter techniques; coronary, peripheral, pediatric and structural heart disease interventions

ISBN: 978-1-4963-9928-1 / (\$74.99 / £60.00 / €70.00 /AU\$121.00) World

Approx. 688 pp. / 5 x 8 / October 2023

Medical Nephrology


The Washington Manual of Transplant Nephrology

1st Edition

By Tarek Alhamad

Description

Focusing on the essential information you need to know for successful patient care, *The Washington Manual® of Transplant Nephrology* provides concise, high-yield content essential for nephrology fellows, transplant trainees, and practitioners, as well as for the entire team involved in pre- and post-transplant care. Edited by Dr. Tarek Alhamad, lead editor of *The Washington Manual Nephrology Subspecialty Consult*, it presents state-of-the-art, comprehensive information in a brief, bulleted format, along with numerous figures, tables, algorithms, and images throughout.




Features

- → Provides complete coverage of the growing field of kidney transplantation—all at your fingertips for quick review and reference
- → Features easy-to-read, bulleted text in a convenient handbook format, covering the questions likely to arise during rounds or in everyday practice
- ightarrow Contains an abundance of algorithms, tables, and illustrations for fast visual guidance
- → Covers the core transplant nephrology information needed for board certification and recertification, as well as the recommended educational curriculum for Transplant Nephrology fellowship programs

The Washington Manual® is a registered mark belonging to Washington University in St. Louis to which international legal protection applies. The mark is used in this publication by Wolters Kluwer Health under license from Washington University.

ISBN: 978-1-9752-1082-3 / (\$89.99 / £64.00 / €75.00 /AU\$129.00) World

Approx. 352 pp. / 5 x 8 / December 2023



Medical Neurology

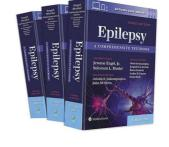
Epilepsy: A Comprehensive Textbook

3rd Edition

By Drs. Jerome Engel, Jr., Solomon L. Moshé, Aristea S. Galanopoulou, and John M. Stern



Authoritative and updated, *Epilepsy: A Comprehensive Textbook*, **3rd Edition**, contains 365 chapters that cover the full spectrum of relevant topics in biology, physiology,



and clinical information, from molecular biology to public health concerns in developing countries. Written by world-renowned authorities and expertly edited by epileptologists Drs. Jerome Engel, Jr., Solomon L. Moshé, Aristea S. Galanopoulou, John M. Stern, Alexis Arzimanoglou, Jacqueline A. French, Renzo Guerrini, Andres M. Kanner, and Istvan Mody, this three-volume work includes detailed discussions of seizure types and epilepsy syndromes, relationships between physiology and clinical events, psychiatric and medical comorbidities, conditions that could be mistaken for epilepsy, and an increasing range of pharmacologic, surgical, and alternative therapies.

Features

- → Offers a thorough discussion of epileptic seizure types and epilepsy syndromes, reflecting the latest research and knowledge throughout
- → Discusses major advances in the understanding of the basic mechanisms of epilepsy and seizures, including an expanded section on their genetic etiologies, their consequences and co-occurring conditions.
- → Presents state-of-the-art approaches for the diagnostic evaluation of individuals with seizures, pharmacotherapy and alternative treatments, and extensive discussions of the new antiseizure medications for managing seizure intensity and frequency, along with their side effects
- → Covers the latest developments in surgical approaches to treatment, including neuromodulation
- → Discusses psychiatric issues associated with epilepsy and conditions resembling seizures.
- → Presents the current state of global health care delivery for individuals with epilepsy
- → Shares the knowledge and expertise of contributing authors from 48 countries and nearly 300 institutions

ISBN: 978-1-9751-0552-5 / (\$649.99 / £520.00 / €610.00 /AU\$1,051.00) World Approx. 3,858 pp. / Approx. 416 Tables / 8 3/8 x 10 7/8 / November 2023

Note to Booksellers: The previous edition published in September 2007 (ISBN: 978-0-7817-5777-5).



6

Medical Orthopedics

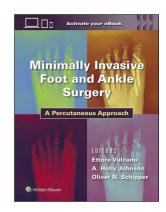
Minimally Invasive Foot and Ankle Surgery

A Percutaneous Approach
1st Edition

By Ettore Vulcano, A. Holly Johnson, and Oliver N. Schipper

Description

Written by leading global experts in this rapidly growing field, *Minimally Invasive Foot and Ankle Surgery: A Percutaneous Approach*, edited by Ettore Vulcano, MD, A. Holly Johnson, MD, and Oliver N. Schipper, MD, covers all aspects of minimally invasive surgery (MIS) for today's foot and ankle surgeons. In one highly illustrated, easy-



to-follow reference, this cutting-edge text provides practical guidance on the recent advances in technology and techniques that allow for keyhole incisions, lower risk of infection, less pain, and shorter postoperative recovery times. The authors' years of experience as pioneers of modern MIS foot and ankle surgery in North America ensure that this new reference will become your go-to resource for improved outcomes and fewer complications using today's best keyhole surgery techniques.

Features

- → Covers surgical techniques in a stepwise, highly illustrated manner, with procedural photos, schematic views, imaging, and pearls and pitfalls throughout
- → Features an easy-to-follow format in each chapter, covering indications/ contraindications, patient history and examination, imaging, preoperative planning/ preparation, surgical technique, and outcomes
- → Offers expert guidance on MIS for bunionectomies, Lapidus and midfoot fusions, hallux fusions, Freiberg disease, lesser toes deformities, Charcot foot, calcaneus osteotomies, ankle fusion, and much more
- → Shares the knowledge of internationally renowned foot and ankle surgeons—those who have studied and perfected keyhole surgery in this fast-growing area

ISBN: 978-1-9751-9870-1 / (\$189.99 / £152.00 / €178.00 / AU\$307.00) World
Approx. 375 pp. / 8 3/8 x 10 7/8 / October 2023

Medical Orthopedics

Atlas of Amputations and Limb Deficiencies

Surgical, Prosthetic, and Rehabilitation Principles 5th Edition

AAOS - American Academy of Orthopaedic Surgeons

By Joseph Ivan Krajbich, Michael S. Pinzur, COL Benjamin Kyle Potter, and Phillip M. Stevens

Description

Now in one convenient volume, *Atlas of Amputations and Limb Deficiencies: Surgical, Prosthetic, and Rehabilitation Principles*, Fifth Edition, remains the definitive reference on the surgical and prosthetic management of acquired and congenital limb loss. Developed in partnership with the American Academy of Orthopaedic Surgeons (AAOS)

Atlas of
Amputations and
Limb Deficiencies
Surgical, Prosthetic, and
Rehabilitation Principles
FIFTH EDITION

COL Benjamin Kepletic, rooms (see Phillip M. Stevens, suc. co. (se

and edited by Joseph Ivan Krajbich, MD, FRCS(C), Michael S. Pinzur, MD, FAAOS, COL Benjamin K. Potter, MD, FAAOS, FACS, and Phillip M. Stevens, MEd, CPO, FAAOP, it discusses the most recent advances and future developments in prosthetic technology with in-depth treatment and management recommendations for adult and pediatric conditions. With coverage of every aspect of this complex field from recognized experts in amputation surgery, rehabilitation, and prosthetics, it is an invaluable resource for surgeons, physicians, prosthetists, physiatrists, therapists, and all others with an interest in this field.


Features

- → Offers important content updates throughout, with 12new chapters covering:
- → General Rehabilitation Principles and Strategies for the Upper Limb Amputee
- → General Rehabilitation Principles and Strategies for the Lower Limb Amputee
- → Advanced Nerve Management Techniques for Treatment and Prevention of Pain
- → Congenital Limb Deficiencies
- → Scientific, Technologic, Surgical, and Prosthetic Advances in Pediatric Limb Deficiency
- → Gait Analysis in the Limb-Deficient Child
- → Psychologic, Social, and Socioeconomic Aspects of Limb Deficiencies
- → Role of Limb Lengthening in the Pediatric Amputee
- → Traumatic Amputations of the Lower Extremity in Children and Adolescents
- → Syme, Boyd, and Transtibial Amputation in Children: Surgical and Prosthetic Management
- → Terminal Bone Overgrowth
- → Athletic and Sports Programs for Limb-Deficient Children
- → Features more than 1,500 illustrations, photographs, and images that provide insights into the wide variety of current high-tech surgical techniques and prosthetic solutions
- → Provides decision support for amputation versus limb salvage, including treatment, management, and alternatives for all levels of limb loss
- → Brings you and your treatment team up to date with the latest research and considerations regarding these significant surgical procedures and surrounding treatments
- → Covers every aspect of the field: General Topics, Upper Limb, Lower Limb, Management Issues, and Pediatrics—in one easy-to-reference volume

ISBN: 978-1-9751-8445-2 / (\$389.99 / £316.00 / €371.00 /AU\$583.00) World

Approx. 1,056 pp. / 8 3/8 x 10 7/8 / October 2023

Note to Booksellers: The previous edition published in September 2018 (ISBN: 978-1-9751-2369-7).



Medical Radiology, Radiotherapy & Nuclear Medicine


Review of Radiologic Physics

5th Edition

By William F. Sensakovic and Walter Huda

Description

Offering a complete review for radiology residents and radiologic technologists preparing for certification, *Review of Radiologic Physics*, **5th Edition**, by Dr. William F. Sensakovic, is a high-yield, efficient resource for today's clinically focused exams. Now fully up to date, this edition covers x-ray production and interactions, projection and tomographic imaging, image quality, radiobiology, radiation protection, nuclear medicine, ultrasound, and magnetic resonance—all of the important physics information you need to understand the factors that improve or degrade image quality.



Features

- → Covers the key information radiologists and radiologic technologists need to know to succeed on exams and perform their clinical duties
- → Provides a high-yield, bullet-point review of this challenging field, mirroring the content found on the certification exam
- → Includes 20 questions at the end of each chapter for immediate self-assessment, as well as two end-of-book exams with 100 questions each for a comprehensive review
- → Includes only essential information needed to understand how images are created, aspects that impact image quality, and factors that affect radiation risks and costs
- → Features full-color illustrations throughout, and helpful appendices such as summary of SI units, radiologic units, and photometric quantities
- → An ideal physics review meant to be used in conjunction with a comprehensive textbook on medical imaging

ISBN: 978-1-9751-9904-3 / (\$89.99 / £65.00 / €76.00 /AU\$146.00) World

Approx. 352 pp. / Approx. 39 Tables / 7 x 10 / October 2023

Note to Booksellers: The previous edition published in February 2016 (ISBN: 978-1-4963-2508-2).



Medical Radiology, Radiotherapy & Nuclear Medicine

Pediatric Imaging


A Core Review 2nd Edition

A Core Review

By Steven L. Blumer, David M. Biko, and Safwan S. Halabi

Description

Prepare for success on the pediatric imaging component of the radiology Core Exam! *Pediatric Imaging: A Core Review*, **2nd Edition**, by Drs. Steven L. Blumer, David M. Biko, and Safwan S. Halabi, is an up-to-date, practical review tool written specifically for the Core Exam. This helpful resource contains over 300 image-rich, multiplechoice questions with detailed explanations of right and




wrong answers, revised content, and additional eBook questions to ensure you're ready for the Core Exam or recertification exam.

Features

- → Features questions in all areas of pediatric radiology, with dozens of new questions
- → Features over 500 high-resolution images
- → Provides concise answers with explanations of each choice followed by relevant, upto-date references
- → Follows the structure and content of what you'll encounter on the test, conveniently organized by topic

ISBN: 978-1-9751-9935-7 / (\$69.99 / £56.00 / €66.00 /AU\$113.00) World Approx. 347 pp. / 8 3/8 x 10 7/8 / November 2023

Note to Booksellers: The previous edition published in April 2018 (ISBN: 978-1-4963-0980-8).



Medical Radiology, Radiotherapy & Nuclear Medicine

Neuroradiology

A Core Review
2nd Edition
A Core Review

By Sathish Kumar Dundamadappa, Prachi Dubey, Daniel Thomas Ginat. and Gul Moonis

Description

Prepare for success on the neuroimaging component of the radiology Core Exam! *Neuroradiology: A Core Review*, **2nd Edition**, by Drs. Sathish Kumar Dundamadappa, Prachi Dubey, Daniel Thomas Ginat, and Gul Moonis, is an up-to-date, practical review tool written specifically for the Core Exam. This helpful resource contains 500




image-rich, multiple-choice questions with detailed explanations and annotated images of right and wrong answers, fully revised content, high-yield tables for easy review, and additional eBook questions to ensure you're ready for the Core Exam or recertification exam.

Features

- → Features questions in all exam areas, covering the brain, spine, and head and neck
- → Features over 1,400 high-resolution images
- → Provides concise answers with explanations of each choice followed by relevant, upto-date references
- → Follows the structure and content of what you'll encounter on the test, conveniently organized by topic

ISBN: 978-1-9751-9926-5 / (\$69.99 / £56.00 / €66.00 /AU\$113.00) World

Approx. 529 pp. / 8 3/8 x 10 7/8 / November 2023

Note to Booksellers: The previous edition published in January 2018 (ISBN: 978-1-4963-7250-5).



Medical Surgery/Cosmetic & Reconstructive

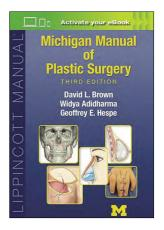
Michigan Manual of Plastic Surgery

3rd Edition

By David L. Brown, Widya Adidharma, and Geoffrey E. Hespe

Description

Covering the full range of clinical concerns encountered by today's plastic surgeons, *Michigan Manual of Plastic Surgery*, Third Edition, remains a portable, practical manual in this fast-changing field. Editors David L. Brown, Widya Adidharma, and Geoffrey E. Hespe, use an easy-to-follow bulleted format to provide expert guidance on fundamental principles and techniques of plastic surgery for skin and soft tissue lesions, the head and neck, facial reconstruction, craniofacial concerns, aesthetic surgery, and surgeries of the breast, hand and upper extremity, trunk, lower extremity, genitalia, and burns.




Features

- → Offers thoroughly revised chapters throughout, including updated information on flap anatomy, lymphedema, rhinoplasty, and emerging trends in plastic surgery
- → Contains new chapters on pelvic gender affirming surgery, breast reduction and top surgery, and expansion of related chapters
- → Provides first-ever section headings and colored tabs for easy navigation
- → Covers content that corresponds to topics on plastic surgery in-service and specialty board examinations, and highlights material covered on the In-Service Exam
- → Written by residents in the University of Michigan's renowned plastic surgery training program, with contributions from senior residents in related fields including general surgery, oral and maxillofacial surgery, otolaryngology, orthopaedics, neurosurgery and urology

ISBN: 978-1-9751-9739-1 / (\$89.99 / £68.00 / €80.00 /AU\$146.00) World

Approx. 768 pp. / Approx. 86 Tables / 5 x 8 / November 2023

Note to Booksellers: The previous edition published in March 2014 (ISBN: 978-1-4511-8367-2).



Medical Surgery/Cosmetic & Reconstructive


Small's Practical Guide to Botulinum Toxin Procedures

2nd Edition

By Rebecca Small

Description

Small's Practical Guide to Botulinum Toxin Procedures, Second Edition, is the highly anticipated revision of the best-selling step-by-step guide to performing minimally invasive botulinum toxin procedures. With over four hundred 5-star reviews online, the First Edition established itself as the go-to resource for health care providers looking to enhance their practice by performing medical aesthetic procedures for their patients.



In the updated Second Edition, insights from Dr. Small's additional 10 years of clinical practice, research, and teaching create an even more valuable resource, whether you are new to aesthetic medicine or an experienced practitioner. Small's Practical Guide provides you with the latest information and techniques, best practices for risk reduction and safety, and expert guidance so you can deliver optimal results for your patients.

Features

- → Up-to-Date Knowledge: Stay informed on the newest products and high-dose toxins, along with new chapters on advanced procedures such as masseter, Nefertiti lift, necklace lines, chest lines, and nasal tip elevation. Learn how to treat multiple areas in one visit for the best effects and how to combine toxin with other medical aesthetic procedures.
- → **Illustrated Photographs and Procedural Guidance:** Real patient photos overlayed with anatomically precise artwork and Safety Zones along with detailed instructions minimize complications and improve patient results.
- → **Enhanced Learning Experience:** New instructional videos of Dr. Small demonstrating key techniques refine your skills and move you from classroom to practice faster.

ISBN: 978-1-9751-9285-3/ (\$119.99 / £96.00 / €113.00 /AU\$194.00) World

Approx. 286 pp. / 7 x 10 / November 2023



Medical Surgery/General


Healthcare Delivery in Surgery

Scientific Principles and Practice
1st Edition

By Justin B. Dimick, Lesly A. Dossett, Amir A. Ghaferi, Andrew M. Ibrahim, and Dana A. Telem

Description

An invaluable resource for surgeons, surgical leaders, and health system administrators at all levels, *Healthcare Delivery in Surgery: Scientific Principles and Practice* provides unique, expert coverage of common challenges in the delivery of surgical care. Editor Justin B. Dimick, MD, MPH, Chair of the University of Michigan's Department of Surgery, leads an outstanding editorial team from the UM Center for Healthcare Outcomes and



Policy who provide clear guidance on the strategy and operations of delivering optimal surgical care. Using a case-based approach, authors consider the underlying principles and existing evidence followed by real-world practical solutions.

Features

- → Focuses on delivering surgical care to build programs, improve access for patients, optimize the use of resource-intensive facilities, and ensure the highest quality of care
- → Uses an easy-to-follow, templated format that uniquely treats healthcare delivery in the same manner as a disease state addressed by surgeons: Clinical Delivery Challenge, Workup, Differential Diagnosis, Diagnosis and Treatment, Scientific Principles and Evidence, Implementing a Solution, Measuring Outcomes, and Followup and Maintenance
- → Includes numerous tables in the Implementing a Solution section that summarize key steps in change management and potential pitfalls
- → Covers improving access to care, efficiency of inpatient operations, site of care optimization, ensuring quality and safety, building multidisciplinary service lines, health care equity, policy-responsive leadership, improving value of care, and more

ISBN: 978-1-9751-9637-0 / (\$179.99 / £144.00 / €169.00 /AU\$291.00) World Approx. 272 pp. / Approx. 200 Tables / 7 x 10 / October 2023

Medical Surgery/General


Fischer's Mastery of Surgery

8th Edition

By Drs. E. Christopher Ellison, Gilbert R. Upchurch Jr., Philip A. Efron, Steven D. Wexner, Nancy D. Perrier, V. Suzanne Klimberg, John H. Stewart IV, Valerie W. Rusch, Jon C. Gould, Susan Galandiuk, Timothy M. Pawlik, William C. Chapman, Benjamin K. Poulose, Peter K. Henke, Alicia M. Mohr, Saleem Islam, Anne M.R. Agur, Carol Scott-Conner, and David Renton

Description

For 40 years, *Fischer's Mastery of Surgery* has provided expert, highly illustrated coverage of the procedures that general surgeons and trainees need to know. The fully revised eighth edition, under the editorial leadership of




Drs. E. Christopher Ellison, Gilbert R. Upchurch Jr., Philip A. Efron, Steven D. Wexner, Nancy D. Perrier, V. Suzanne Klimberg, John H. Stewart IV, Valerie W. Rusch, Jon C. Gould, Susan Galandiuk, Timothy M. Pawlik, William C. Chapman, Benjamin K. Poulose, Peter K. Henke, Alicia M. Mohr, Saleem Islam, Anne M.R. Agur, Carol Scott-Conner, and David Renton continues the tradition of excellence with two full-color volumes that include the essentials of diagnosis, anatomy, and pre-operative planning while maintaining a focus on clear, step-by-step depictions and descriptions of procedures.

Features

- → Brings you up to date with evidence-based approaches for virtually any surgery you'll be called upon to perform
- → Provides extensive coverage (including select procedural videos) of vascular surgery as well as of common thoracic, breast, esophageal, endocrine, colorectal, gastric, pancreatic, liver, biliary, and transplantation procedures
- → Includes new sections on perioperative care and critical care; abdominal core health; trauma, burn, and acute care surgery; and pediatric surgery as well as new Mastery Keys anatomy chapters
- → Walks you step by step through each procedure, with tips and cautions from leading surgeons
- → Concludes each chapter with expert editorial commentary that puts the chapter material in a broad context and provides helpful critiques of the most recent literature
- → Features more than 2,600 illustrations and photographs that offer a surgeon's-eyeview of the most advanced approaches
- → Streamlines the table of contents to better align with the SCORE curriculum

ISBN: 978-1-9751-7643-3 / (\$449.99 / £360.00 / €423.00 / AU\$728.00) World Approx. 2,810 pp. / Approx. 250 Tables / 8 3/8 x 10 7/8 / September 2023

Note to Booksellers: The previous edition published in May 2018 (ISBN: 978-1-4698-9718-9).



Medical Surgery/General

The Washington Manual® of Surgery

9th Edition

By Paul Wise and Jeffrey A. Blatnik

Description

Focusing on must-know information in the broad spectrum of general surgery, *The Washington Manual® of Surgery*, 9th Edition, provides concise, high-yield content essential for surgical residents, attendings, medical students, and others who provide care for patients with surgical disease. Edited by Drs. Paul E. Wise and Jeffrey A. Blatnik, and written by teams of Washington University residents and faculty, this bestselling manual presents state-of-the-art, comprehensive information in a brief, outline format, along with numerous figures, tables, algorithms, and images throughout. In one convenient, portable resource, you'll find practical coverage of all surgical subspecialties (thoracic, GI, colorectal, cardiac, vascular, breast, trauma, critical care, and more)—all at your fingertips for quick review and reference.



Features

- → Covers the latest advances in surgical technique, instrumentation, and standards of practice
- → Presents information in a succinct, consistent, outline format that conveys the most important diagnostic and management information for a given topic
- → Includes clinical algorithms of disease work-up, diagnosis, and management, as well as completely revised review questions in every chapter
- → Includes key operative steps succinctly enumerated for relevant procedures
- → Features new podcasts created for the eBook created by authors to reinforce chapter content
- → Provides up-to-date references for readers who would like additional information on a particular topic
- → Key Reference boxes provide deeper understanding of impactful trials and publications
- → Written by faculty and residents from the Washington University School of Medicine in St. Louis, one of the world's top surgical training programs

The Washington Manual® is a registered mark belonging to Washington University in St. Louis to which international legal protection applies. The mark is used in this publication by Wolters Kluwer Health under license from Washington University.

ISBN: 978-1-9752-0125-8 / (\$69.99 / £56.00 / €66.00 /AU\$113.00) World

Approx. 976 pp. / Approx. 130 Tables / 5 x 8 / December 2023

Note to Booksellers: The previous edition published in October 2019 (ISBN: 978-1-9751-2006-1).



Nursing Anatomy


Anatomy & Physiology Made Incredibly Easy!

6th Edition

Clinical Editor Laura Willis

Description

Don't stress over anatomy and physiology mastering basic terms and concepts is a breeze with **Anatomy & Physiology Made Incredibly Easy, 6th Edition**. This clever, colorful, clearly written guide makes fundamental anatomy and physiology structures and functions approachable while delivering fun, friendly guidance to help you ensure success throughout your nursing career.



Filled with vibrant illustrations and labeled

diagrams, this quick-reference text demonstrates how every major structure in the body interacts with the body's systems and guides you through genetics, nutrition, reproduction, and more. Whether you're a nursing student studying for the NCLEX®, a practicing nurse pursuing fast answers, or a healthcare practitioner or fitness professional in need of an A&P refresher, this easy-to-read, up-to-date 6th Edition makes essential information more accessible than ever

Features


- → UPDATED! Revised art—including illustrations from Anatomy and Physiology Made Incredibly Visual, 2nd Edition—brings clinical material to life in vivid detail.
- → UPDATED! Labeling ensures accurate identification and understanding of key structures.
- → **UPDATED!** End-of-chapter quizzes familiarize you with the current NCLEX test plan.
- → **UPDATED!** References reflect the latest and most trusted clinical perspectives.

North American Edition / ISBN: 978-1-9752-0926-1 / (\$57.99 / £N/A / €N/A / AU\$88.00) US, CAN, AUS, NZ, PR, USVI

International Edition / ISBN: 978-1-9752-0928-5 / (\$57.99 / £24.99 / €29.00 /AU\$N/A)
World exc US, CAN, AUS, NZ, PR, USVI

Approx. 416 pp. / Approx. 150 Tables / 7 x 9 / November 2023

Note to Booksellers: The previous edition published in August 2017 (ISBN: 978-1-4963-5916-2).




Nursing Emergency

ACLS Review Made Incredibly Easy®

4th Edition
Incredibly Easy! Series®
Clinical Editor Laura M. Willis

Description

ACLS Made Incredibly Easy!, **4th Edition** is packed with easy-to-remember definitions and step-by-step directions on the latest algorithms giving you the confidence you need to pass the ACLS certification exam as well as the knowledge and skills needed to perform advanced cardiac life support.



Features

Allow ACLS Made Incredibly Easy to guide you through the latest ACLS training and exam preparations with:

- → **NEW and updated** American Heart Association Guidelines with illustrations
- → NEW and updated cardiovascular pharmacology content—including the action, indication, dosages and precautions for the major drugs used during ACLS
- → **NEW and updated** interventions
- → **NEW and updated** CPR skills with illustrations
- → Explanation of the ACLS course and exam components
- → Devices and procedure skills—including ventilation techniques, endotracheal intubation and supraglottic devices as well as pacemakers, defibrillators, and more!
- → Identification of which cardiac rhythms may require ACLS treatment
- → Skills required for the first 30 minutes of cardiac emergencies
- → Management of specific rhythms—hypovolemia, hypoxia, acidosis, hypothermia, cardiac tamponade, tension pneumothorax, pulmonary coronary thrombosis, and more
- → Dozens of 4 color diagrams and illustrations that outline the core concepts and skills needed for ACLS certification

North American Edition / ISBN: 978-1-9752-1840-9 / (\$57.99 / £N/A / €N/A / AU\$93.95)
US, CAN, AUS, NZ, PR, USVI
International Edition / ISBN: 978-1-9752-1842-3 / (\$57.99 / £46.50 / €55.00 /AU\$N/A)
World exc US, CAN, AUS, NZ, PR, USVI
Approx. 396 pp. / 7 x 9 / November 2023

Note to Booksellers: The previous edition published in February 2017 (ISBN: 978-1-4963-5499-0).



Nursing Home & Community Care

Community and Public Health Nursing

Evidence for Practice

4th Edition

By Rosanna F. DeMarco and Judith Healey-Walsh

Description

From the competencies outlined in the Quad Council of Public Health Nursing Organizations (ACHNE) to the AACN's Essentials of Baccalaureate Education for Professional Nursing Practice and the Healthy People 2023 objectives, *Community and Public Health Nursing: Evidence for Practice*, 4th Edition, prepares your students to meet the challenges of today's community and public health nursing practice—and beyond—with an evidence-based perspective and an engaging suite of powerful learning tools.

Guided by the premise that evidence-based practice improves quality performance, authors DeMarco and Healey-Walsh walk students through the process of gathering, assessing, analyzing, applying, and evaluating clinical evidence defined from polidonic long and other covers increasing improved.

evidence derived from epidemiology and other sources, incorporating immersive case studies, exercises, and clinical examples to help students interpret and apply statistical data to practice decisions.

This 4th Edition is significantly updated to reflect the most timely topics in community and public health nursing practice, including COVID-19 preparedness, cultural diversity, health disparities, globalism, epidemiology and basic biostatistics, ethical considerations, and more. Dynamic activities and ancillaries round out this practical primer, instilling the critical thinking and clinical reasoning capabilities students will employ throughout their nursing careers.

Features


- → UPDATED! New and revised content helps students confidently manage the major issues of today's community and public health nursing practice, including:
 - COVID-19 preparedness
 - Mental health and isolation
 - Population health
 - Healthy People 2030 objectives
 - Health inequalities in populations
- → UPDATED! Enhanced focus on cultural diversity familiarizes students with important language and cultural considerations for care across a wide range of patient populations.
- → UPDATED! Student Reflections make chapter content relatable with relevant insights from real students.
- → **UPDATED! Active-learning activities** from Healthy People 2030 to help students apply goals to real-life scenarios.
- → Integrated Case Studies bolster critical thinking and analytic skills.
- → Evidence for Practice Briefs supports confident clinical decisions with examples of objective evidence.
- → Practice Points emphasize important facts relevant to practice.
- Critical Thinking Questions challenge students to combine research, context, and judgment for effective critical
 analysis.
- → Chapter Highlights summarize content for fast reference.
- → **Key Concepts** and **Key Terms** improve study efficiency and concept mastery.
- → Objectives keep students focused on essential chapter outcomes.
- → Community Resources connect students to assistance available in most communities.

North American Edition / ISBN: 978-1-9751-9655-4 / (\$125.99 / £N/A / €N/A / AU\$184.00) US, CAN, AUS, NZ, PR, USVI

International Edition / ISBN: 978-1-9751-9656-1 / (\$125.99 / £96.00 / €113.00 /AU\$N/A) World exc US, CAN, AUS, NZ, PR, USVI

Approx. 672 pp. / Approx. 50 Tables / 8 3/8 x 10 7/8 / November 2023

Note to Booksellers: The previous edition published in October 2013 (North American Edition ISBN: 978-1-9751-1169-4, International Edition ISBN: 978-1-9751-1881-5).





Nursing Maternity, Perinatal, Women's Health

Maternity, Newborn, and Women's Health Nursing

A Case-Based Approach
2nd Edition

By Amy Mandeville O'Meara

Description

Delivering a comprehensive, case-based approach drawn from real-world nursing scenarios, *Maternity, Newborn, and Women's Health Nursing: A Case-Based Approach, 2nd Edition*, brings patient-based care practices to life to help students master concepts, retain information, and think like nurses—whether they're applying clinical judgment on the Next-Generation NCLEX® or ensuring optimal care in clinical practice.

In-depth case studies threaded throughout the text introduce essential clinical content and reinforce the clinical relevance of key concepts by

immersing students in patient-based narratives accompanied by engaging learning aids, quizzes, and application exercises that challenge students to apply what they've learned. Unit I prepares students for clinicals, familiarizing them with preconception-to-postpartum care of individuals with common pregnancy-related pathologies and sequelae. Units II-IV detail uncomplicated pregnancies, high-risk conditions, and women's health, incorporating recurring patient encounters to encourage empathy, stimulate learning, and reinforce understanding.

Now even more approachable, this extensively revised 2nd Edition employs bias-free, gender-neutral language and a holistic emphasis on inclusivity and diversity to strengthen students' cultural competence and ensure culturally sensitive patient care. Updated content empowers students with the latest coverage of COVID-19 and gender-affirming care, as well as new and enhanced learning features that reinforce—essential nursing competencies—and help students make a confident transition to clinical practice.

Features

- → **NEW!** Clinical Judgment boxes incorporate SBAR reports and Socratic questioning to help students think deeply about chapter content and draw important connections to clinical judgment.
- → NEW! Nursing Competency boxes reinforce standard nursing competencies with a practicing nurse's perspective.
- → The Nurses Point of View sections clarify the nurse's perspective on patient-based scenarios in Unit 1 to help students recognize relevant nursing considerations and strengthen essential nursing competencies.
- → Analyze the Evidence boxes present contradictory evidence to hone students' critical analysis capabilities.
- → Patient Teaching boxes streamline patient communication with clear teaching points.
- → The Pharmacy callouts provide fast reference to relevant medications broken down by problem rather than system.
- → Lab Values help students recognize out-of-range values and take appropriate nursing interventions.
- → Patient Safety reminders alert students to important signs and symptoms.
- Pop Quiz sections use depictions of pediatric issues in movies, television, and other media to test students' critical reasoning skills.
- → vSim® Vignettes extend textbook case studies to vSim® for Nursing's immersive virtual scenarios to reinforce clinical judgment and preparation for practice.

North American Edition / ISBN: 978-1-9752-0902-5 / (\$129.99 / £N/A / €N/A / AU\$186.00)


US, CAN, AUS, NZ, PR, USVI

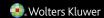
International Edition / ISBN: 978-1-9752-0903-2 / (\$129.99 / £104.00 / €122.00 /AU\$N/A)

World exc US, CAN, AUS, NZ, PR, USVI

Approx. 816 pp. / 8 3/8 x 10 7/8 / October 2023

Note to Booksellers: The previous edition published in November 2018 (ISBN: 978-1-4963-6821-8).





Nursing Medical & Surgical

Medical-Surgical Nursing

Focus on Clinical Judgment
3rd Edition

By **Linda Honan**

Description

Designed to transition today's students into tomorrow's practice-ready nurses, *Medical-Surgical Nursing: Focus on Clinical Judgment*, 3rd Edition, leverages years of nursing education expertise and real-world clinical experience to help students master essential information, develop their clinical judgment, and confidently embrace the challenges ahead—from the Next-Generation NCLEX® to the day-to-day realities of practice.

Medical-Surgical Nursing is expertly curated by active nursing educators and clinicians. Applying a practical, approachable perspective to the breadth of medical-surgical nursing, Linda Honan and her contributors distill essential concepts and practices in precise detail, clarifying processes and complex pathophysiology through

need-to-know coverage of the most prominent medical conditions and key nursing responsibilities. Author Dr. Linda Honan's trademark pedagogical tools, honed throughout her own years as a practitioner and educator, further reinforce the practicing nurse's perspective and deepen students' clinical readiness.

Every chapter of this 3rd Edition has been revised and updated with an emphasis on clinical judgment and inclusivity, incorporating bias-free, gender-neutral language and walking students through the NCSBN's Clinical Judgment Measurement Model with new NCLEX questions and case studies. An enhanced focus on determinants of health highlights their impact on health, wellbeing, and quality of life to help students meet Healthy People 2030 objectives, and new content equips students with the latest clinical insights offering complete preparation for the responsibilities students will assume as they embark on their nursing careers in today's evolving healthcare environment.

Features

- NEW! Updated content throughout the text familiarizes students with the latest clinical approaches and perspectives in medical-surgical nursing.
- → NEW! Clinical Judgment Case Studies have students work through the NCSBN's Clinical Judgment Measurement Model to hone essential clinical decision-making skills.
- NEW! Pearls for Practice delivered in the author's approachable voice personalize all-important tips and warnings drawn from her extensive clinical experience to strengthen students' practice-readiness.
- NEW! Integrated coverage of the AACN's 2021 Essentials reinforces the four "spheres" of nursing care throughout the text: health promotion/disease prevention, chronic disease care, regenerative or restorative care, and hospice/palliative/supportive care.
- → NEW! End-of-chapter questions reflect the Next-Generation NCLEX® testing format for enhanced exam preparation and test-taking confidence.
- → NEW! Lifting the Lens features broaden students' awareness of the societal issues impacting patients, their diseases, and communities.
- NEW! Bias-free, gender-neutral language, and Social Determinants of Health (SDOH) coverage equips students with a perspective on patient care essential to today's nursing practice.
- → UPDATED! Combined The Nurse's Role and Health Education and Health Promotion section focuses coverage on key takeaways.
- Guidelines for Nursing Care clarify steps and rationales for key procedures.
- Focused Assessment boxes provide fast access to important assessment criteria and significant findings related to commonly encountered disorders.
- → Nursing Research: Bridging the Gap to Evidence-Based Practice reinforces the nursing implications of recent research.
- Drug Alerts highlight important nursing and drug safety considerations.


North American Edition / ISBN: 978-1-9751-9094-1 / (\$184.99 / £N/A / €N/A / AU\$299.00) US, CAN, AUS, NZ, PR, USVI

International Edition / ISBN: 978-1-9751-9095-8 / (\$184.99 / £115.00 / €135.00 /AU\$N/A)

World exc US, CAN, AUS, NZ, PR, USVI

Approx. 1,824 pp. / Approx. 60 Tables / 8 3/8 x 10 7/8 / October 2023

Note to Booksellers: The previous edition published in February 2018 (North American Edition ISBN: 978-1-4963-4928-6, International Edition ISBN: 978-1-4963-9448-4).



Nursing Pediatric & Neonatal

Pediatric Nursing

A Case-Based Approach


2nd Edition

By Catherine Gannon Tagher and Lisa Marie Knapp

Description

Pediatric Nursing: A Case-Based Approach, **2nd Edition**, brings the realities of pediatric nursing practice to life to help you ensure the concept mastery and clinical readiness essential to success on the Next-Generation NCLEX® and prepare students for the challenges they'll encounter throughout their nursing careers.

Threaded throughout the text, 15 fictional scenarios based on real clinical cases put pediatric concepts in a practical, explanatory context and challenge students to apply their understanding, reinforcing chapter content and promoting critical thinking and clinical analysis. As students work through this innovative, case-based approach, they gain key insights into growth and development, body systems, and pharmacologic therapy while practicing the clinical judgment, patient advocacy, and patient education capabilities they'll employ every day in clinical practice.



Updated coverage in this enhanced 2nd edition readies students for the clinical challenges ahead, including COVID-19, child abuse and neglect, school health, iron deficiency anemia, mental health, and immunization. New **Building Clinical Judgment** and **Spotlight on Essential Nursing Competencies** boxes cultivate clinical reasoning skills and ensure the preparation for success in any practice setting.

Features

- → UPDATED! New and revised content familiarizes students with the latest evidence-based perspectives and approaches to COVID-19, child abuse and neglect, school health, iron deficiency anemia, mental health, and immunization.
- → NEW! Spotlight on Essential Nursing Competencies features highlight the practical application of key nursing competencies.
- → UPDATED! Clinical Judgment: The Nurse's Point of View features train students to think like nurses and reinforce applicable steps of the National Council of State Boards of Nursing Clinical Judgment Measurement Model (NCJMM) in each clinical scenario.
- NEW! Building Clinical Judgment boxes teach students to recognize and analyze cues, prioritize hypotheses, and generate solutions for commonly encountered patient care scenarios.
- NEW! Chapter that tells the story of a medically complex teenager with cerebral palsy who is nonverbal and wheelchair bound provides a challenging opportunity to synthesize learning into a real-world application.
- → Powerfully written case-based patient scenarios reflecting a diverse range of patient ages, development levels, and backgrounds instill a clinically relevant understanding of essential concepts.
- → **Unfolding Patient Stories**, written by the National League for Nursing, foster meaningful reflection and classroom conversation.
- → Growth and Development Check features alert students to age and developmental considerations for patient care.
- → How Much Does It Hurt? boxes detail relevant pediatric pain management principles.
- → Patient Safety reminders help students quickly recognize and address potential safety concerns.
- → **Let's Compare** boxes reinforce distinctions between adult and pediatric anatomy and physiology.
- → **Priority Care Concepts** guide students through effective patient prioritization.
- Whose Job Is It, Anyway? features clarify the roles and responsibilities of healthcare team members.
- → Hospital Help boxes identify special care considerations for maintaining growth and development while pediatric patients are in the hospital.
- → Patient Teaching boxes guide students through effective patient and caregiver education techniques.
- The Pharmacy sections provide fast access to relevant drug classification, route of administration, action, and nursing considerations.
- → Think Critically questions challenge students to synthesize chapter information and cultivate essential clinical reasoning skills.

Approx. 848 pp. / 8 3/8 x 10 7/8 / October 2023

Note to Booksellers: The previous edition published in September 2019 (North American Edition ISBN: 978-1-4963-9422-4, International Edition ISBN: 978-1-9751-4995-6).



Nursing Pharmacology

Henke's Med-Math

Dosage Calculation, Preparation & Administration

10th Edition

By Susan Buchholz

Description

A visually engaging, hands-on approach to solving problems, *Henke's Med-Math: Dosage Calculation, Preparation, and Administration,* 10th Edition, continues a successful tradition in training students to confidently calculate medication dosages and ensure safe, effective drug administration in clinical nursing practice.

Starting with a basic overview of essential arithmetic, this step-by-step guide builds from simple concepts to complex challenges, clarifying the four primary methods for calculating medication dosages with helpful side-by-side

comparisons. Case studies, self-testing, and vibrant animations help students hone the knowledge and skills for effective dosage calculation and accurate drug delivery.

The 10th Edition is thoroughly updated to reflect the latest drug information and clinical practices and available with complete Lippincott® CoursePoint integration, giving you the content and tools to engage today's students, deliver a personalized learning experience, and cultivate clinical confidence throughout your course.




- → UPDATED! Drug labels, drug names, and photographs familiarize students with current medications, clinical practices, and dosage calculation equipment.
- → UPDATED! Content revisions equip students with the latest problem-solving and drug administration approaches.
- → UPDATED! Putting it Together: Clinical Case Studies empower students to apply their mastery of drug calculation techniques in lifelike scenarios.
- → **UPDATED!** Critical Thinking Questions test students' ability to think like nurses.
- → **Side-by-side dosage problems** with solutions distinguish the four methods of calculation at a glance.
- → **Step-by-step approach** gradually builds understanding from basic principles to complex concepts.
- → **70+ Calculations in Action** animations clarify the problem-solving process.
- → Test Your Clinical Savvy features stimulate critical thinking and foster clinical judgment through realistic "what if" scenarios.
- → **Self-tests** throughout each chapter reinforce key skills.
- → **Proficiency tests** at the end of each chapter assess understanding and identify areas of weakness.

North American Edition / ISBN: 978-1-9752-0020-6 / (\$99.99 / £N/A / €N/A / AU\$142.00)
US, CAN, AUS, NZ, PR, USVI
International Edition / ISBN: 978-1-9752-0021-3 / (\$99.99 / £80.00 / €94.00 /AU\$N/A)
World exc US, CAN, AUS, NZ, PR, USVI

Approx. 568 pp. / 8 3/8 x 10 7/8 / October 2023

Note to Booksellers: The previous edition published in October 2019 (North American Edition ISBN: 978-1-9751-0652-2, International Edition ISBN: 978-1-9751-2702-2).





Nursing Pharmacology

2024 Lippincott Pocket Drug Guide for Nurses

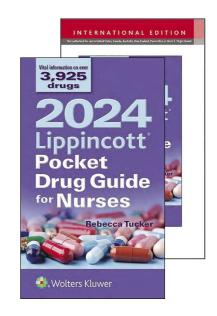
12th Edition

By Rebecca Tucker

Description

The **2024 Lippincott Pocket Drug Guide for Nurses** provides current, vital drug information "in a nutshell." This handy pocket guide contains essential information on over 3,900 medications, including 18 generic drugs newly approved by the FDA, in an easy-access A-to-Z format.

The "mini" drug monographs include generic and trade names, drug classes, pregnancy risk category and controlled substance schedule, boxed warnings, indications & dosages, dose adjustments, adverse effects, drug interactions, nursing considerations, and patient teaching.



Appendices cover alternative and complementary

therapies, topical drugs, ophthalmic drugs, laxatives, combination drugs by therapeutic class, hormonal contraceptives, and commonly used biologicals. Index includes all generic, brand, and combination drugs mentioned in text and highlights drugs by therapeutic class for easy identification.


Features

- → **NEW!** Complete monographs on 18 NEW FDA-approved drugs
- → All the latest changes to drug indications, dosages, and administration information
- → Alphabetized by generic name for easy access
- → Includes brand names, drug class, pregnancy risk, and controlled substance schedule for each drug
- → Prominent alerts for new drugs and FDA boxed warnings
- → Appendices on alternative therapies, topical and ophthalmic drugs, laxatives, contraceptives, biologicals, and combination products
- → Anatomy of a drug monograph on inside front cover guides readers to thorough understanding
- → Detailed index of all generic and brand names and drug classes included

North American Edition / ISBN: 978-1-9752-1706-8 / (\$24.99 / £N/A / €N/A / AU\$33.95)
US, CAN, AUS, NZ, PR, USVI
International Edition / ISBN: 978-1-9752-1707-5 / (\$24.99 / £19.99 / €23.00 /AU\$N/A)
World exc US, CAN, AUS, NZ, PR, USVI

Approx. 576 pp. / 4 1/4 x 7 1/8 / October 2023

Note to Booksellers: The previous edition published in October 2022 (North American Edition ISBN: 978-1-9751-9860-2, International Edition ISBN: 978-1-9751-9861-9).



Nursing Psychiatric & Mental Health

Introductory Mental Health Nursing

5th Edition

By Cynthia Kincheloe

Description

Created specifically for LPN/LVN students, *Introductory Mental Health Nursing*, **5th Edition**, instills the comprehensive understanding and clinical confidence for success in today's evolving mental health nursing practice.

This approachable, easy-to-use text prepares students for the clinical challenges ahead by providing a summarized overview of the theories integral to current treatment modalities accompanied by integrated study exercises that stimulate critical thinking and clinical reasoning. Unit I presents a picture of mental health and mental illness including an expanded emphasis on cultural, ethnic, and religious influences. Building upon those concepts, Unit II discusses the delivery of mental health care, moving from early views to current issues. Unit III explores the nursing process and how it relates to mental health, followed by a detailed breakdown of specific psychiatric disorders in Unit IV and disorders related to age and development in Unit V.

This 5th Edition is extensively updated throughout, delivering the current information and clinical preparation essential to your students' success in class, on their exams, and beyond.



- → **UPDATED! Inclusive terminology** strengthens students' clinical communication.
- → NEW! Cultural Considerations boxes familiarize students with cultural, ethnic, and religious considerations that may affect care.
- → Just the Facts entries detail critical details for faster, more efficient reference and review.
- → Mind Jogger critical thinking questions promote deeper understanding of essential material.
- → **Senior Focus** sections provide specific guidance for confidently managing the care of older adult clients.
- → **Test Yourself** recall exercises throughout each chapter help students identify areas requiring further review.
- → Client and Family Teaching Notes streamline client communication with disorder-related and support information.
- → Case Studies guide students through actual clinical scenarios with accompanying questions and deliver critical practice applying the nursing process to resolve clinical problems.
- → Nursing Process sections clarify each step in the nursing process and how to effectively apply them for the care of mental health clients.
- → Chapter-ending Student Worksheets reinforce important content and strengthen students' exam preparation through fill-in-the-blank, matching, and multiple-choice exercises, including multiple-section, NCLEX®-style questions.

North American Edition / ISBN: 978-1-9752-1124-0 / (\$66.99 / £N/A / €N/A / AU\$108.00)


US, CAN, AUS, NZ, PR, USVI

International Edition / ISBN: 978-1-9752-1125-7 / (\$66.99 / £54.00 / €63.00 /AU\$N/A)

World exc US, CAN, AUS, NZ, PR, USVI

Approx. 400 pp. / 7 x 9 / September 2023

Note to Booksellers: The previous edition published in March 2019 (North American Edition ISBN: 978-1-9751-0378-1, International Edition ISBN: 978-1-9751-1976-8).



Spanish Language Titles

Available Worldwide

Mexico & Central America

Wolters Kluwer P&E Mexico, S.A. de C.V. Montecito 38, Piso 35, Of. 31/32 Nápoles, 03810, Deleg. Benito Juárez Mexico City Harry De La Cruz

mob: +1 787 390 6925

email: Harry.DeLaCruz@wolterskluwer.com

Spain

Pablo Blanco tel: +34 9 1602 0000 mob: +34 6 7670 9286


email: pablo.blanco@wolterskluwer.com

Rest Of World

Wolters Kluwer PO Box 1600

Hagerstown, MD 21741 USA

tel: +1 301 223 2318 fax: +1 301 223 2400 Visit LWW.com



DeVita Ir.

DeVita, Hellman y Rosenberg. Cáncer. Principios y práctica de oncología, 12th Edition

October 2023 / ISBN: 978-8-4196-6308-5 (\$359.99 / £307.00 / €359.99 / AU\$N/A)




Ho

Electrofisiología de las arritmias: Imágenes prácticas para el diagnóstico y la ablación, 2nd Edition

October 2023 / ISBN: 978-8-4196-6306-1 (\$130.00 / £111.00 / €130 / AU\$N/A)

Spanish Language Titles (continued)



Rhoades

Fisiología médica: Fundamentos de medicina clínica, 6th Edition

November 2023 / ISBN: 978-8-4192-8428-0 (\$90.00 / £77.00 / €90 / AU\$N/A)



Rojas Juárez

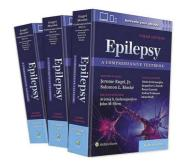
Manual de retina médica y quirúrgica, 2nd Edition December 2023 / ISBN: 978-8-4192-8432-7 (\$65.00 / £55.00 / €62 / AU\$N/A)

Notes

Epilepsy: A Comprehensive Textbook, 3rd Edition

By Drs. Jerome Engel, Jr., Solomon L. Moshé, Aristea S. Galanopoulou, and John M. Stern

Authoritative and updated, *Epilepsy: A Comprehensive Textbook*, 3rd Edition, contains
365 chapters that cover the full spectrum of relevant topics in biology, physiology, and clinical information, from molecular biology to public health concerns in developing countries. Written by world-renowned authorities and expertly edited by epileptologists Drs. Jerome Engel, Jr., Solomon L. Moshé, Aristea S. Galanopoulou, John M. Stern, Alexis Arzimanoglou, Jacqueline A. French, Renzo Guerrini, Andres M. Kanner, and Istvan Mody, this three-volume work includes detailed discussions of seizure



types and epilepsy syndromes, relationships between physiology and clinical events, psychiatric and medical comorbidities, conditions that could be mistaken for epilepsy, and an increasing range of pharmacologic, surgical, and alternative therapies.

- → Offers a thorough discussion of epileptic seizure types and epilepsy syndromes, reflecting the latest research and knowledge throughout
- → Discusses major advances in the understanding of the basic mechanisms of epilepsy and seizures, including an expanded section on their genetic etiologies, their consequences and co-occurring conditions.
- → Presents state-of-the-art approaches for the diagnostic evaluation of individuals with seizures, pharmacotherapy and alternative treatments, and extensive discussions of the new antiseizure medications for managing seizure intensity and frequency, along with their side effects
- → Covers the latest developments in surgical approaches to treatment, including neuromodulation
- → Discusses psychiatric issues associated with epilepsy and conditions resembling seizures
- → Presents the current state of global health care delivery for individuals with epilepsy
- → Shares the knowledge and expertise of contributing authors from 48 countries and nearly 300 institutions

2024 Lippincott Pocket Drug Guide for Nurses, 12th Edition

By Rebecca Tucker

The **2024** *Lippincott Pocket Drug Guide for Nurses* provides current, vital drug information "in a nutshell." This handy pocket guide contains essential information on over 3,900 medications, including 18 generic drugs newly approved by the FDA, in an easy-access A-to-7 format.

The "mini" drug monographs include generic and trade names, drug classes, pregnancy risk category and controlled substance schedule, boxed warnings, indications & dosages, dose adjustments, adverse effects, drug interactions, nursing considerations, and patient teaching.

Appendices cover alternative and complementary therapies, topical drugs, ophthalmic drugs, laxatives, combination drugs by therapeutic class, hormonal contraceptives, and commonly used biologicals. Index includes all generic, brand, and combination drugs mentioned in text and highlights drugs by therapeutic class for easy identification.

- → **NEW!** Complete monographs on 18 NEW FDA-approved drugs
- → All the latest changes to drug indications, dosages, and administration information
- → Alphabetized by generic name for easy access
- → Includes brand names, drug class, pregnancy risk, and controlled substance schedule for each drug
- → Prominent alerts for new drugs and FDA boxed warnings
- → Appendices on alternative therapies, topical and ophthalmic drugs, laxatives, contraceptives, biologicals, and combination products
- → Anatomy of a drug monograph on inside front cover guides readers to thorough understanding
- → Detailed index of all generic and brand names and drug classes included

